Waldorf Bold

Technical data sheet for

Bench Top 900mm

BTLB8900-LS, BTLB8900-CD, BTLB8900-RB



BTLB8900-CD

SPECIFICATIONS

Dimensions

Width 900mm Depth 805mm

Height 915mm

Incl. low back 970mm

Incl. splashback option 1130mm

Nett weight

Leg Stand models 70kg Cabinet Base models 88kg Refrigerated Base models 116kg

Packing data

Leg Stand models 0.54m3, 120kg

Width 945mm

Depth 870mm

Height 665mm Cabinet Base models

1.02m3, 153kg

Width 945mm

Depth 870mm

Height 1260mm

Refrigerated Base models

1.02m3, 181kg

Width 945mm

Depth 870mm

Height 1260mm

Refrigerated Base

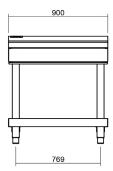
Type Ventilated system Refrigerant R134a (160grams) Climate classification T - tropical Electrical connection 220-240Vac, 50Hz, 1.8A, 1P+N+E 3 pin 10A plug cordset fitted

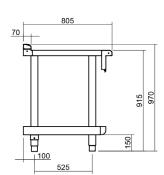
OPTIONS AT EXTRA COST

Castors

Plinth mounting

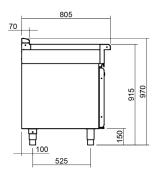
BTLB8900-LS





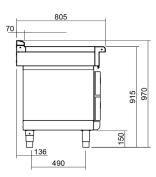
BTLB8900-CD





BTLB8900-RB





Series Options

BTLB - Low back models

BTB - 215mm splashback option





Australia moffat.com.au New Zealand moffat.co.nz

In line with policy to continually develop and improve its products. Moffat Limited reserves the right to change specifications and design without notice.

