



AC Series Self Contained Gourmet Ice Machines — up to 24kg

ACM 47 AS Medium gourmet cube 20g, Ø30mm x 34mm



Medium gourmet cube 20q, 30mm dia x H 34mm



Note: Ice production rate is measured with the water temperature at 10°C and an ambient temperature of 21°C.

- Up to 24kg daily production rate
- 9kg storage bin capacity
- · Air cooled version
- Produces individual transparent Gourmet crystal clear supercubes
- R290 refrigerant gas
- Agion Technology resists the growth of microbes and the development of unpleasant odours
- Simple, reliable electromechanic controls
- Horizontal ice evaporator spray-system technology
- Resistant stainless steel exterior
- Front access condenser air filter, removable and washable

- Routine maintenance visible alarm light on front panel
- Ergonomically designed ice storage access with disappearing door and door closing movement dampening system
- Includes removable air filter, ice scoop, water and drain hose
- Optional legs available







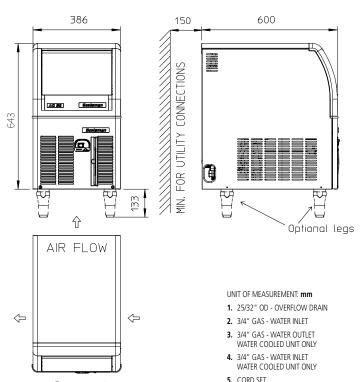





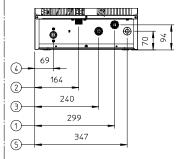


AC Series Self Contained Gourmet Ice Machines – up to 24kg

ACM 47 AS







MOFFAT®

moffat.com.au

Australia Moffat Pty Limited

Victoria/Tasmania

740 Springvale Road Mulgrave, Victoria 3170 Telephone 03-9518 3888 Facsimile 03-9518 3833 vsales@moffat.com.au

New South Wales

Telephone 02-8833 4111 nswsales@moffat.com.au

South Australia

Telephone 03-9518 3888 vsales@moffat.com.au

Queensland

Telephone 07-3630 8600 qldsales@moffat.com.au

Western Australia

Telephone 08-9413 2400 wasales@moffat.com.au

Ice production per 24 hours

Ŷ

Ambient temperature / Water temperature

10°C / 10°C	21°C / 10°C	32°C / 21°C
27	25	21

Dimensions

Width: 386mm
Depth: 600mm
Height: 645mm
Nett weight: 35kg
Packed weight: 42kg

Water consumption

Air cooled version: 4 litres per hour

Electrical rating

Air cooled version: 230-240V, 50Hz, 320W, 10A cordset supplied

No. Circuit wire: 3 Compressor: 616W Energy consumption: 5.8kW/24hr

Refrigerant type

R290

Installation distance from wall

Rear 150mm Sides 150mm

Operating requirement air temperature 10-43°C

Water connection requirements

Inlet connection: R ³4"
Cold water: 5-38°C
Pressure: 100-500kPa
Water outlet connection: Ø³4"

Important Notice:

Models and specifications are subject to change without notice. This spec sheet is meant for commercial purpose only. For technical documentation please refer to our service manuals.



© Copyright Moffat Ltd

