



AFC Series Self Contained Cubelet Ice Machine with Progressive Water Discharge – up to 125kg

AFC 134 AS OX Cubelet size – 1g W 16mm x D 15mm x H 7-8mm



1g - W 16mm x D 15mm x H 7-8mm



Note: Ice production rate is measured with the water temperature at 10°C and an ambient temperature of 21°C.

- Up to 125kg daily production rate
- 44kg storage bin capacity
- Air cooled version
- XSafe Natural Sanitation System
- Ice evaporator with stainless steel auger
- PWD-Progressive water discharge: pumps excess residual water up to a distance up to 15 meters
- Agion Technology resists the growth of microbes and the development of unpleasant odours
- Simple, reliable electromechanic controls
- External indicator lights to show operation status and maintenance alert
- Resistant stainless steel exterior
- Easy access front condenser air filter
- External indicator lights to show operation status
- Includes removable air filter, ice scoop, water and drain hose















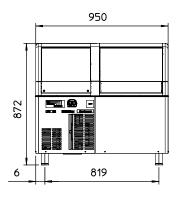


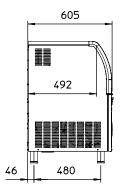


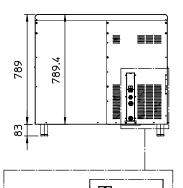


AFC Series Self Contained Cubelet Ice Machine — with Progressive Water Discharge — up to 125kg

AFC 134 AS OX







ē

•

265



moffat.com.au

Australia Moffat Pty Limited

Victoria/Tasmania

740 Springvale Road Mulgrave, Victoria 3170 Telephone 03-9518 3888 Facsimile 03-9518 3833 vsales@moffat.com.au

New South Wales

Telephone 02-8833 4111 nswsales@moffat.com.au

South Australia

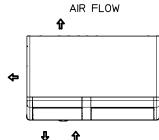
Telephone 03-9518 3888 vsales@moffat.com.au

Queensland

Telephone 07-3630 8600 qldsales@moffat.com.au

Western Australia

Telephone 08-9413 2400 wasales@moffat.com.au



UNIT OF MEASUREMENT: mm

- 1. 25/32" OD OVERFLOW DRAIN
- 2. 3/4" GAS WATER INLET
- 3. 3/4" GAS WATER OUTLET WATER COOLED UNIT ONLY
- 4. 3/4" GAS WATER INLET WATER COOLED UNIT ONLY
- 5. CORD SET

Ice production per 24 hours

Ambient temperature / Water temperature

10°C / 10°C	21°C / 10°C	32°C / 21°C
130	125	110

Dimensions

Width: 950mm Depth: 605mm

Height: 872mm (including legs)

Nett weight: 68kg Packed weight: 79kg

Water consumption

Air cooled version: 4.6 litres per hour

Electrical rating

Air cooled version: 230-240V, 1P+N+E, 50Hz, 610W,

10A cordset supplied

No. Circuit wire: 3 Compressor: 1570W Energy consumption: 13.8kW/24hr

Refrigerant type

R404a

Installation distance from wall

Rear 100mm Sides 150mm

Operating requirement air temperature 10-43°C

194

\$ 2 4 3 1

43

Water connection requirements

Inlet connection: R ³/₄"

Cold water: 5-38°C

Pressure: 100-500kPa

Water outlet connection: Ø ³/₄"

Important Notice:

Models and specifications are subject to change without notice. This spec sheet is meant for commercial purpose only. For technical documentation please refer to our service manuals.



© Copyright Moffat Ltd