

Convotherm mini easyTouch Combi Steamer CMINIT6.10 / CMINT6.10B ELECTRIC DIRECT STEAM 6 X 1/1 GN

- Direct steam system
- Requires minimum space fits anywhere, saving expensive floor space
- Natural Smart Climate[™] (ACS+) cooking methods: Steam, Combi-steam, Convection
- Natural Smart Climate[™] extra functions:
 - Crisp&Tasty 3 moisture removal settings
 - HumidiftyPro 3 humidity settings
 - BakePro 3 levels of traditional baking
 - Reduced fan speed and auto-reverse mode
- easyTouch 7" TFT HiRes glass touch display (capacitive)
- ConvoClean+ fully automatic cleaning system with 3 intensity levels and express mode
- HygieniCare
- WiFi and Ethernet interface (LAN)
- USB port integrated in the control panel
- Hand shower
- Right-hinged appliance door



- Cooking methods:
- Steam (30-130°C) with guaranteed steam saturation
- Combi-steam (30-250 °C) with automatic moisture control
- Convection (30-250 °C) with optimised heat transfer
- Regenerating function
- Operation of easyTouch user interface:
 7" TET LiPos place to use display (capacity)
 - 7" TFT HiRes glass touch display (capacitive)– Smooth-action, quick reacting scrolling function
- Climate Management
- Natural Smart Climate[™] (ACS+), HumidityPro, Crisp&Tasty
- Quality Management
 - Airflow Management, BakePro, Multi-point core temperature probe
- Preheat and cool down function
- Production Management
 - Automatic cooking with Press&Go with up to 399 cooking profiles
 Integrated cookbook with 6 different categories
 - TrayTimer load management for different products at the same
 - time (manual mode) – TrayView – load management for automatic cooking of different
 - IrayView load management for automatic cooking of different products using Press&Go
 - Favourites management
 - HACCP data storage
 - USB port
 - ecoCooking energy-save function
 - LT cooking (low temperature cooking) / Delta-T cooking
- Cook&Hold cook and hold in one process
- Autostart
- Regenerate flexible multi-mode rethermalisation function with preselect



- Cleaning Management:
 - ConvoClean+ fully automatic cleaning system with 3 intensity levels, with a Clean and Care booster function
 - 10 minute express cleaning
 - 2 minute QuickRinse (rinse with water)
 - Safe Cool Down function before cleaning (when door is closed)
 - Cleaning profiles can be set individually as favourites
 - Cleaning scheduler
 - Hand shower with infinitely variable flow adjust
- HygieniCare:
 - Hygienic handles (door and hand-shower handles)
 - Hygienic Steam function
 - Hygienic touch film

Options

- Left-hinged appliance door
- Available in various voltages
- Safety door latch (with sure-shut function and venting position)

Accessories

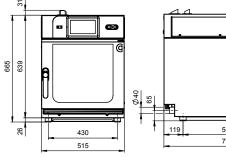
- Stands in various sizes and designs
- Care products for ConvoClean cleaning system
- Wall holder
- mini condensation hood & Pro hood
- RO Systems available if water quality is outside of specification

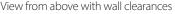


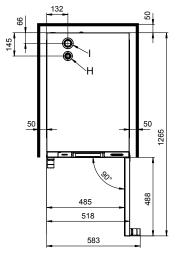


Convotherm mini easyTouch Combi Steamer CMINIT6.10 / CMINT6.10B ELECTRIC DIRECT STEAM 6 X 1/1 GN

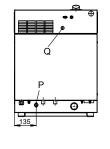
Front view

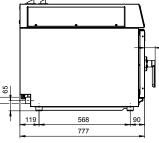




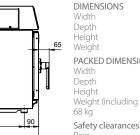








View from above with wall clearances



Rear Right 50 mm Left 50 mm (larger recommended for servicing) Top (for ventilation) 500 mm

INSTALLATION REQUIREMENTS Appliance must be installed level Do not install the appliance near, above or below a source of heat or near flamable surfaces.

LOADING CAPACITY

Shelf distance GN 1/1 shelves (40mm deep) 6 ELECTRICAL SUPPLY

3N~400-415V~50/60Hz (3P+N+E) 7.1 kW 14.8 A Connected load Rated current Fit main switch (all-pin-circuit-breaker) on site, in close proximity to the appliance. Connection for potential compensation.

WATER CONNECTION

Water supply Cold water R3/4" 2 - 6 bar flow pressure Fit water tap and dirt filter on site in close proxmity to appliance. Backflow prevention valve (supplied)

WATER QUALITY Drinking water

Overall hardness 70-125 ppl Properties 6.5 - 8.5 pН Cl- (chloride) max. 60 mg/l Cl₂ (free chlorine) SO4²- (sulphate) max. 0.2 mg/l max. 150 mg/ max. 0.1 mg/l Fe (iron) Electrical conductivity min 20 µS/cm Water outlet

EMISSIONS Heat output

ensible heat 1100 KJ/h Noise during operation max. 70 dBA Spray guard

55 kg PACKED DIMENSIONS 580 mm 910 mm 850 mm Weight (including cleaning system)

515 mm

665 mm

50 mm

40mm

R40, fixed connection or funnel siphon

Latent heat 1000 K J/h

In line with policy to continually develop and improve its products, Moffat Limited reserves the right to change specifications and design without notice

© Copyright Moffat Ltd



- A Water supply connection (for water injection) Water supply injection (for в
- cleaning)
- с Drain connection DN 40 D
- Electrical connection Equipotential bonding F
- F Rinse aid connection
- G Cleaning agent connection н Air vent Ø 30 mm

430

Connection positions in

178

<u> 1</u>

AED

8 9

N

90

42.5

appliance floor

∕IĢFÇ ₿

¥œ⊀ "K

19

568

г

- Dry air intake Ø 43 mm
- Safety overflow 60 mm x 20 mm Μ Ν RJ45 Ethernet port
- Ρ mini Condensation Hood Pro-
- optional Q Safety thermostat reset

an Ali Group Company



MOFFA

Australia moffat.com.au

New Zealand moffat.co.nz

Australia Moffat Pty Limited

Victoria/Tasmania 740 Springvale Road Mulgrave, Victoria 3170 Ph 03-9518 3888 Fax 03-9518 3833 vsales@moffat.com.au www.moffat.com.au

New South Wales Ph 02-8833 4111 nswsales@moffat.com.au

South Australia Ph 03-9518 3888 vsales@moffat.com.au

Queensland Ph 07-3630 8600 gldsales@moffat.com.au

Western Australia Ph 08-9413 2400 wasales@moffat.com.au

New Zealand Moffat Limited

Christchurch 45 Illinois Drive Izone Business Hub Rolleston 7675 New Zealand Telephone +64 3-983 6600 Facsimile +64 3-983 6660 sales@moffat.co.nz

Auckland Ph +64 9-574 3150 sales@moffat.co.nz

AN.CON.S.1.23

