

# Convotherm flexx pro Single Pan Electric Multi Pan CFXP 101 - 100 LITRE CAPACITY

- 100 litre single pan capacity
- 2 x 1/1 GN pan size
- 43 dm<sup>2</sup> cooking surface
- 280mm depth pan
- Multi pan for cooking, frying, braising, grilling, searing, broiling and sous-vide cooking
- Independent automatic arm for lifting / lowering of baskets
- Automatic water filling system with accuracy of 1 decilitre
- Electromechanical tray tilting at variable speed
- 12" colour touch screen with intuitive controls
- Automatic and manual meal preparation mode with memory for 800 programs with 12 steps
- Multipoint core temperature probe
- Integrated retractable hand shower



## **Overall Construction**

- Base frame with 3mm 304 grade stainless steel
- Frame cover with 304 grade stainless steel
- Tray with 3mm 316 grade stainless steel
- Special sandwich design pan base
- Stainless steel SUPER BLOCK JPX 17 full area heat distribution system
- Robust double insulated cover with automatic lifting function
- Excessive steam exhaust on cover
- Integrated 230V / 16A socket
- Retractable switchboard panel on right pillar allowing integration of multiple pans in a single block

## Controls

- Fast base preheating
- Temperature range from 30°C-250°C
- Accurate sensory measurement of temperature
- Liquid level gauge
- Integrated drainage in the tray bottom with automatic closure
- Preset technological procedures
- Automatic lowering of baskets allows operation with cover closed
- Safety sensor for basket arm detection
- Fault messages shown on display
- Water pressure controller
- HACCP recording
- USB port for data backup

### Accessories

- Easy clean stainless steel surface
- · Easy services access from front and top sides
- Technical and service information on display



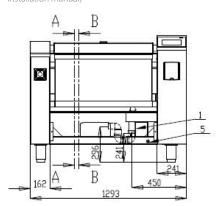


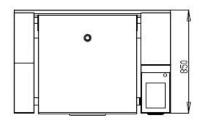
# Convotherm flexx pro Single Pan Electric Multi Pan **CFXP 101** - 100 LITRE CAPACITY

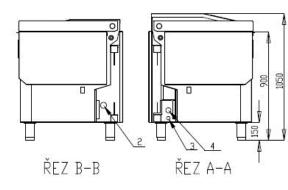
#### DIMENSIONS

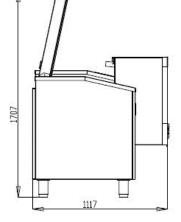
DIVIENSIONS	
Width	1293 mm
Depth	850 mm
Height	1050 mm
Weight	340kg
CAPACITY	
100 litre	
PACKED DIMENSIONS	
Width	1415 mm
Depth	910 mm
Height	1145 mm
Weight	365kg
ELECTRICAL SUPPLY	
400-415V, 3P+N+E, 50Hz, 32A	
Energy consumption	25.4kW
WATER CONNECTION	
Inlet connection	R 3⁄4
Water outlet connection	Ø 50
INSTALLATION CONDITIONS	

(for precise installation instructions please refer to our installation manual)









MOFFAT

moffat.com.au moffat.co.nz

Australia moffat.com.au

Moffat Pty Limited

#### Victoria/Tasmania

740 Springvale Road Mulgrave, Victoria 3170 Telephone +61 3-9518 3888 Facsimile +61 3-9518 3833 vsales@moffat.com.au

New South Wales Telephone +61 2-8833 4111 nswsales@moffat.com.au

South Australia Telephone +61 3-9518 3888 vsales@moffat.com.au

### Queensland /

Northern Territory Telephone +61 7-3630 8600 qldsales@moffat.com.au

Western Australia Telephone +61 8-9413 2400 wasales@moffat.com.au

New Zealand moffat.co.nz

Moffat Limited

### Rolleston

45 Illinois Drive Izone Business Hub Rolleston 7675 Telephone +64 3-983 6660 Facsimile +64 3-983 6660 sales@moffat.co.nz

Auckland Telephone +64 9-574 3150 sales@moffat.co.nz

In line with policy to continually develop and improve its products, Moffat Limited reserves the right to change specifications and design without notice.

© Copyright Moffat Ltd AN.CON.S.01.25



an Ali Group Company

1 Drain DN 502 Water connection

5 Ground

3 Electric connection

4 Ethernet socket RJ 45

