

Induction Cooktop 450mm

- FULL AREA INDUCTION ZONE

INLB8200F-B, INLB8200F-LS, INLB8200F-CD



INLB8200F-CD



- Heavy-duty construction
- Two 270mm square full area induction zones
- 5kW heating per zone
- Automatic pan detection switches induction zone off when pan removed
- 3 models of base unit
- Stainless steel exterior
- Easy clean
- Easy service
- Fully modular

OVERALL CONSTRUCTION

COOKTOP

- Welded hob with 2.0mm 304 stainless steel hob top
- Splashback and side panels 1.2mm 304 stainless steel
- Front panels 0.9mm 304 stainless steel
- 6mm thick ceramic glass cooking surface

BENCH MOUNT (supplied as – B model)

- Four 63mm dia. heavy-duty 1.2mm 304 stainless steel bench legs with adjustable feet
- Adjustable height 80mm 105mm

LEG STAND (supplied as – LS model)

- Fully modular for matched suite finish
- Framed top for connection to Cooktop
- 63mm dia. heavy-duty 1.2mm 304 stainless steel legs with four adjustable feet
- Fully modular framed stand shelf with 0.9mm 304 stainless steel finish
- · Quick assembly design

CABINET BASE WITH DOOR (supplied as - CD model)

- Fully modular for match suite finish
- Double skin 0.9mm 304 stainless steel interior and exterior
- Double skin door with enamelled exterior panel
- 63mm dia. heavy-duty 1.2mm 304 stainless steel legs with four adjustable feet

CONTROLS

- Large easy use control knob
- $\bullet \;\;$ Infinitely variable power controls for each induction zone
- Heating ON indicator lights (green) including pan detection indication
- Error mode indicator light (green)

CLEANING AND SERVICING

- All models with easy clean stainless steel external finish
- Fully sealed cooking surface
- Removable full stainless steel air intake filters (induction cooling)
- Front service access

Series Options

INLB - Low back models

INB - 215mm splashback option

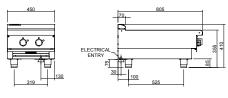
Waldorf Bold

Induction Cooktop 450mm

- FULL AREA INDUCTION ZONE

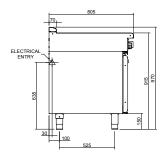
INLB8200F-B, INLB8200F-LS, INLB8200F-CD

INLB8200F-B

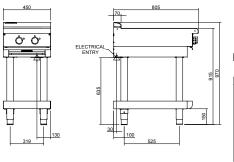


INLB8200F-CD

<u></u> ተ



INLB8200F-LS



INLB8200F



SPECIFICATIONS

Cookton

2 x 5.0kW full area induction zones 270mm square induction zones

Electrical requirements

INLB8200F

10.0kW, 400-415V, 50/60Hz, 3P+E 14A / phase

Dimensions

Bench model

Width 450mm

Depth 805mm Height 355mm

Incl. splashback 570mm

Incl. low back 410mm

All models (excluding Bench model)

Width 450mm Depth 805mm Height 915mm

Incl. splashback 1130mm Incl. low back 970mm

Nett weight

88kg

Packing data

0.54m3, 130kg Width 495mm Depth 865mm

Height 1255mm

OPTIONS AT EXTRA COST

Plinth mounting

MOFFAT

moffat.com.au moffat.co.nz

Australia moffat.com.au

Moffat Pty Limited

Victoria/Tasmania 740 Springvale Road Mulgrave, Victoria 3170 Telephone +613-9518 3888 Facsimile +613-9518 3833 vsales@moffat.com.au

New South Wales Telephone +612-8833 4111 nswsales@moffat.com.au

South Australia Telephone -613-9518 3888 vsales@moffat.com.au

Queensland Telephone +617-3630 8600 qldsales@moffat.com.au

Western Australia Telephone 618-9413 2400 wasales@moffat.com.au

New Zealand moffat.co.nz

Moffat Limited

Rolleston 45 Illinois Drive Izone Business Hub Rolleston 7675 Telephone +64 3-983 6600 Facsimile +64 3-983 6660 sales@moffat.co.nz

Auckland Telephone +64 9-574 3150 sales@moffat.co.nz





ISO9001 Quality Management

Designed and manufactured by

MOFFRT®

ISO9001

All Waldorf Bold products are designed and manufactured by Moffat using the internationally recognised ISO9001 quality management system, covering design, manufacture and final inspection, ensuring consistent high quality at all times

In line with policy to continually develop and improve its products, Moffat Limited reserves the right to change specifications and design without notice.

© Copyright Moffat Ltd AN.WBD.S.01.22

