



NU Series Self Contained Dice Ice Machines – up to 68kg

NU 150 AS OX Dice cube 10g, 22mm x 22mm x 22mm NUH 150 AS OX Half dice cube 6q, 10mm x 22mm x 28mm NUL 150 AS OX Large dice cube 15g, 28mm x 22mm x 28mm

NU 150 Scotsman

Note: Ice production rate is measured with the water temperature at 10°C and an ambient temperature of 21°C.

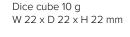
- Up to 68kg daily production rate
- 20kg storage bin capacity
- Air cooled version
- Agion Technology resists the growth of microbes and the development of unpleasant odours
- Vertical evaporator spray-system technology
- XSafe Natural Sanitation System
- Ergonomic access to ice with sliding disappearing door •
- One touch cleaning for time and labour saving .
- Resistant stainless steel exterior ٠
- Easy access front condenser air filter
- Routine maintenance visible alarm light on front panel •
- Includes removable air filter, ice scoop, water and • drain hose













Half dice cube 6 g W 10 x D 22 x H 28 mm



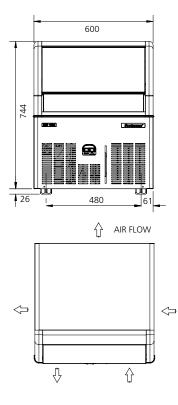
Large dice cube 15 g W 28 x D 22 x H 28 mm

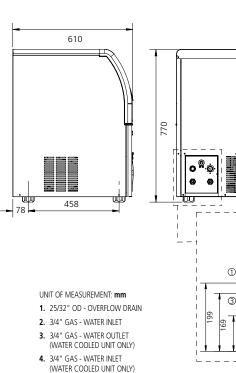






NU Series Self Contained Dice Ice Machines – up to 68kg NU 150 AS OX, NUH 150 AS OX, NUL 150 AS OX







Moffat Pty Limited Victoria/Tasmania 740 Springvale Road Mulgrave, Victoria 3170 Telephone 03-9518 3888 Facsimile 03-9518 3833

vsales@moffat.com.au New South Wales Telephone 02-8833 4111 nswsales@moffat.com.au

South Australia Telephone 03-9518 3888 vsales@moffat.com.au

Queensland Telephone 07-3630 8600 qldsales@moffat.com.au

Western Australia Telephone 08-9413 2400 wasales@moffat.com.au

Ice production per 24 hours

Ambient temperature / Water temperature

	10°C / 10°C	21°C / 10°C	32°C / 21°C
NU 150 AS OX	85	68	48
NUH 150 AS OX	85	70	50
NUL 150 AS OX	80	70	50

Dimensions W

Width:	600mm
Depth:	610mm
Height:	770mm (including feet)
Nett weight:	50kg
Packed weight:	62kg

Water consumption

Air cooled version: NU 150 AS: 3.3 litres per hour NUH 150 AS, NUL 150 AS: 3.4 litres per hour

Electrical rating

5. CORD SET

Air cooled version: 230-240V, 1P+N+E, 50Hz, 500W, 10A cordset supplied

170

Ó

۲

•

۲

-(5)

-(2)

4

125

81 _

3 No. Circuit wire: Compressor: 990W Energy consumption: 9.7kW/24hr

Refrigerant type R404a

Installation distance from wall

Rear 100mm Sides 150mm Operating requirement air temperature 10-43°C

Water connection requirements

Inlet connection: R 3/4" Cold water: 5-38°C Pressure: 100-500kPa Water outlet connection: Ø ¾'

Important Notice:

Models and specifications are subject to change without notice. This spec sheet is meant for commercial purpose only. For technical documentation please refer to our service manuals



© Copyright Moffat Ltd AU.SM.2201

an Ali Group Company

