



# NW Series Modular Dice Ice Machines — up to 456kg

**NW 1008 AS OX** Dice cube 10g, 22mm x 22mm x 22mm NWH 1008 AS OX Half dice cube 6g, 10mm x 22mm x 28mm **NWL 1008 AS OX** Large dice cube 15g, 28mm x 22mm x 28mm

> Dice cube 10 g W 22 x D 22 x H 22 mm



Half dice cube 6 g W 10 x D 22 x H 28 mm



Large dice cube 15 g W 28 x D 22 x H 28 mm



Scotsman

Note: Ice production rate is measured with the water temperature at 10°C and an ambient temperature of 21°C.

- Up to 456kg daily production rate
- Head only ice maker requires a separate storage bin to store the ice produced
- Air cooled version
- Vertical evaporator spray-system technology
- XSafe Natural Sanitation System
- Agion Technology resists the growth of microbes and the development of unpleasant odours
- T304 grade stainless steel exterior
- Auto-alert indicator lights to show operation status and maintenance
- One touch cleaning for time and labour saving
- Front evaporator access for easy servicing
- Includes air filter, water and drain hose
- Double stack option available

#### Recommended storage bins

- NB 393 181kg storage capacity
- NB 530 243kg storage capacity
- NB 948 with CBT 48 EAMCD cover 406kg storage capacity
- UBH 1100 Upright storage bin with 553kg storage capacity















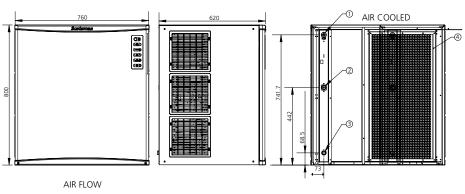


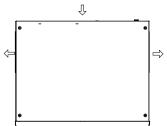




# NW Series Modular Dice Ice Machines – up to 456kg

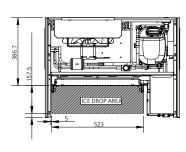
# **NW 1008 AS OX, NWH 1008 AS OX, NWL 1008 AS OX**





# UNIT OF MEASUREMENT: mm

- 1. CORD SET
- 2. 3/4" GAS WATER INLET
- 3. 13/16" OD WATER OUTLET
- 4. AIR INLET / AIR FILTER



# **MOFFAT**®

#### moffat.com.au

### Australia Moffat Pty Limited

#### Victoria/Tasmania

740 Springvale Road Mulgrave, Victoria 3170 Telephone 03-9518 3888 Facsimile 03-9518 3833 vsales@moffat.com.au

### New South Wales

Telephone 02-8833 4111 nswsales@moffat.com.au

#### South Australia

Telephone 03-9518 3888 vsales@moffat.com.au

#### Queensland

Telephone 07-3630 8600 qldsales@moffat.com.au

## Western Australia

Telephone 08-9413 2400 wasales@moffat.com.au

# Ice production per 24 hours

Ambient temperature / Water temperature

Ambient temperature / Water temperature			
	10°C / 10°C	21°C / 10°C	32°C / 21°C
NW 1008 AS OX	485	456	380
NWH 1008 AS OX	485	456	380
NWL 1008 AS OX	485	456	380

Dimensions

Width: 760mm
Depth: 620mm
Height: 800mm
Nett weight: 105kg
Packed weight: 122kg

#### Water consumption

Air cooled version: NW 1008 AS 22.3 litres per hour

#### Electrical rating

Air cooled version: Single Phase: 230-240V, 1P+N+E,

50Hz, 2100W, 15A cordset supplied Three Phase: 400-415V, 3P+N+E,

50Hz, 2500W, 10A

No. Circuit wire: Single Phase: 3 Three Phase: 5 Compressor: Single Phase: 7300W

Three Phase: 7300W Energy consumption: Single Phase: 50.3kW/24hr Three Phase: 23.1kW/24hr

## Refrigerant type

R404a

# Installation distance from wall

Rear 100mm Sides 150mm

Operating requirement air temperature 10-43°C

# Water connection requirements

Inlet connection: R ¾"
Cold water: 5-38°C
Pressure: 100-500kPa
Water outlet connection: Ø 20mm

Important Notice:

Models and specifications are subject to change without notice. This spec sheet is meant for commercial purpose only. For technical documentation please refer to our service manuals.



© Copyright Moffat Ltd

an Ali Group Company

