Technical data sheet for



GAS RANGE ELECTRIC CONVECTION OVEN 1200mm

RN8810GEC, RN8813GEC, RN8816GEC, RN8819GEC



Overall Construction

- Galvanized steel chassis
- Welded hob with 1.5mm 304 stainless steel bull nose
- Splashback and hob sides 1.2mm 304 stainless steel
- \bullet Front panels and oven sides 0.9mm 304 stainless steel
- Full 0.9mm stainless steel storage cabinet on RH side
- 150mm legs in 63mm dia. heavy-duty 1.2mm 304 stainless steel with adjustable feet

Сооктор

- Cast iron 28MJ/hr open burners with forged brass cap
- Vitreous enamelled cast iron potstands
- Vitreous enamelled open burner spill covers
- Cast iron simmer plates (optional extra)
- $\bullet \ 12mm \ thick \ mild \ steel \ griddle \ plates$
- 2.5mm 304 stainless steel griddle splash guards
- Vitreous enamelled spill trays
- Aluminised steel internal construction

Griddle sections are standard on RH side. Available on LH side or centre to order or by conversion.

OVEN

- Fully welded and vitreous enamelled oven liner
- GN 2x1 capacity with 4 position racking
- Heavy-duty easy remove heavy wire chrome rack supports
- Cast iron even heat oven sole plate
- 6.5kW heating elements
- 100W heavy-duty motor
- $\bullet \ 200mm \ diameter \ heavy-duty \ circulation \ fan$
- Welded frame drop down door with heavy-duty spring hinge system
- 0.9mm 304 stainless steel door outer
- 1.0mm press formed vitreous enamelled door inner
- High density fibreglass insulated
- Stay cool stainless steel door handle with cast metal handle mounts
- Supplied with two chrome wire oven racks

- Heavy-duty construction
- 28 MJ/hr open burners
- Flame failure standard
- Pilot burners optional
- 300mm, 600mm, and 900mm griddle plate options
- Optional simmer plates
- GN 2/1 6.6kW electric convection oven
- Drop down door
- Storage cabinet on RH side
- Stainless steel exterior
- Easy clean
- Easy service
- Fully modular
- Low back models (RNL) available

Controls

- · Large easy use control knob heat resistant reinforced
- $\bullet \ {\sf Easy} \ {\sf view} \ {\sf control} \ {\sf settings} \ {\sf on} \ {\sf knob} \\$

Сооктор

- Variable high to low controls to open burners
- Open burners flame failure standard with pilot burners optional
- Variable high to low controls to griddles
- Griddles standard with pilot, flame failure and piezo ignition

OVEN

- 50-320°C thermostatic control
- Indicator lights for power and heating

Cleaning and Servicing

- All models with easy clean stainless steel external finish
- Lift off burners heads and vitreous enamelled burner spill covers
- Vitreous enamelled spill trays under open burner and griddle sections
- Removable oven racking and sole plate
- Easy clean vitreous enamel oven and door inner
- Door hinge spring adjustable on unit (door outer removed)
- Door disengages for lift off removal and increased service access
- All parts front accessible from installed position
- Access to all parts from front of unit

Technical data sheet for





Specifications

Open Burners 28MJ/hr dual flame ring with simmer rate

Griddle Burners 20MJ/hr per 300mm section

Oven Elements
4.5kW bottom heat element
2.0kW top heat element

Gas power RN8810GEC 224 MJ/hr, 62.2kW 188 MJ/hr, 52.2kW 152 MJ/hr, 42.2kW RN8813GEC RN8816GEC RN8819GEC 116 MJ/hr, 32.2kW

Oven Fan Motor

100W

Electrical requirements

6.6kW

1 phase connection: 230-240Vac, 50/60hz, 1P+N+E, 27.7A 3 phase connection: 400-415Vac, 50/60hz, 3P+N+E L19.4A

L2 9.4A L3 9.0A Griddle Plate

300mm Griddle cooking surface 292mm x 475mm, 1387cm2 600mm Griddle cooking surface 592mm x 475mm, 2812cm2 900mm Griddle cooking surface 892mm x 475mm, 4237cm2 Oven Dimensions

Width 665mm Depth 590mm Height 385mm Rack size 660mm x 540mm

Rack positions 4 Gas connection

R 3/4 (BSP) male 130mm from RH side, 32mm from rear, and 655mm from floor

All units supplied with Natural and LP gas regulator ' ' Electrical connection

369mm from RH side, 484mm from rear, and 150mm from floor

DIMENSIONS

Width 1200mm Depth 805mm

Height 915mm Incl. splashback 1130mm

Incl. low back 970mm

PACKING DATA 1.36m3, 300kg (220kg nett) Width 1245mm Depth 870mm Height 1255mm

GAS TYPES
Available in Natural gas and LP gas
Please specify when ordering
Units supplied complete with gas type
conversion kits
Others at types on request

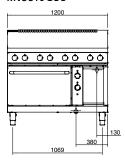
Other gas types on request

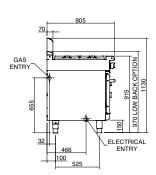
OPTIONS AT EXTRA COSTSimmer plates (replaces Potstand)
Ribbed griddle plates

Joining caps

Castors Plinth mounting

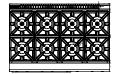
RN8810GFC



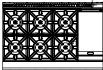


RN8810GEC

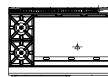
RN8816GEC



RN8813GEC



RN8819GEC



MOFFAT

moffat.com.au moffat.co.nz

Australia

moffat.com.au Moffat Pty Limited

Victoria/Tasmania 740 Springvale Road Mulgrave, Victoria 3170 Telephone +613-9518 3888 Facsimile +613-9518 3833 vsales@moffat.com.au

New South Wales Telephone +612-8833 4111 nswsales@moffat.com.au

South Australia Telephone +613-9518 3888 vsales@moffat.com.au

Queensland Telephone +617-3630 8600 qldsales@moffat.com.au

Western Australia Telephone +618-9413 2400 wasales@moffat.com.au

New Zealand moffat.co.nz

Moffat Limited

Rolleston 45 Illinois Drive Izone Business Hub Rolleston 7675 Telephone +64 3-983 6600 Facsimile +64 3-983 6660 sales@moffat.co.nz

Auckland Telephone +64 9-574 3150 sales@moffat.co.nz





ISO9001 Quality Management SGS Standard



Cert. No. 6913

In line with policy to continually develop and improve its products, Moffat Limited reserves the right to change specifications and design without notice.

© Copyright Moffat Ltd AN.W8.08/19

